Burgess-Peterson Academy

GO Team Meeting

4)=

May 15, 2025

# Agenda

- I. Call to Order
- II. Roll Call; Establish Quorum
- III. Action Items
  - Approval of Agenda
  - Approval of Previous Minutes:
  - Approval of Uniform Advisory Committee Recommendation

5

- IV. Discussion Items
  - Uniform Advisory Committee Recommendation
  - 2025 Spring MAPS results
  - Needs Assessment
- V. Information Items
  - o Principal's Report
  - Cluster Advisory Team Report 3/24/2025
  - o GO Team Elections
- VI. Announcements
- VII. Public Comment
- VIII.Adjournment

Uniform Advisory Committee Recommendation

### Uniform Advisory Committee Recommendation

- Students and community members completed 500+ surveys to provide feedback.
  - Overwhelmingly positive for a school uniform (appearance, ease, prefer to a free choice option)

**Recommendation:** Continue the BPA Uniform Policy with wording in accordance to APS policy.



S IN MA

Uniforms are required Monday - Thursday Tops: Solid Navy, Solid White, Solid Burgundy with Collars Bottoms: Solid Khaki or Solid Navy Shoes: Socks and shoes of your choice daily. Gym shoes REQUIRED on PE days. Free Outfit Choice on Fridays



In accordance with APS policy, students will not be excluded from instruction or disciplined for not wearing the school uniform at Burgess-Peterson Academy.

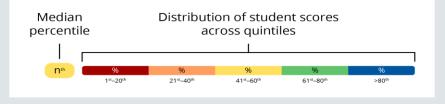
### 2025 Spring MAPS Results

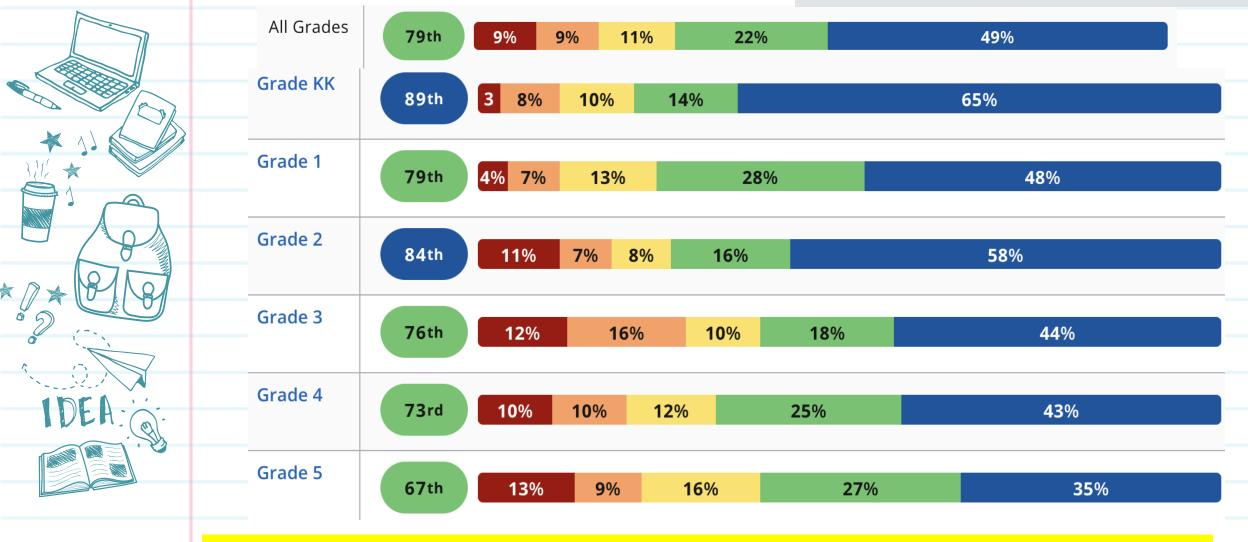


### **Data Points to Consider**

- Spring Results
- Fall to Spring Comparison
  - Literacy
  - Numeracy

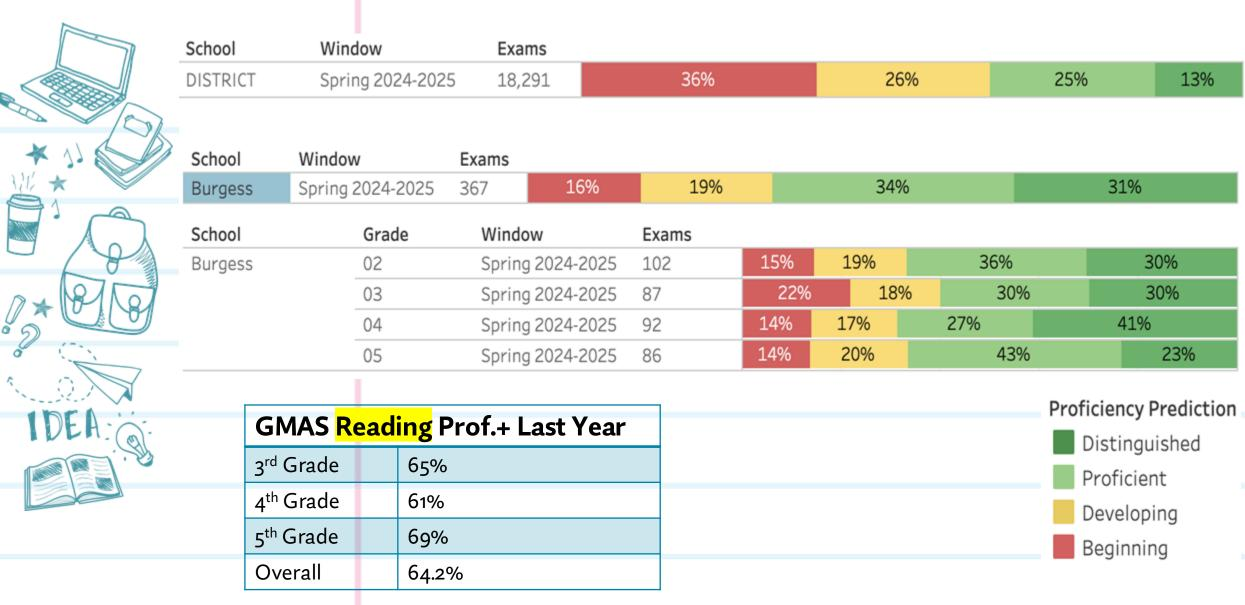
### MAP Growth Reading - Spring 2025 School Achievement



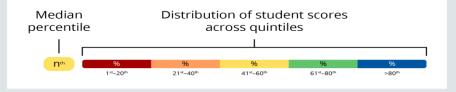


All grades average reading achievement - 79th percentile, up from 78th @ Fall

### MAP Growth Reading - Spring 2025 - GMAS Predictions



### MAP Growth Math - Spring 2025 School Achievement



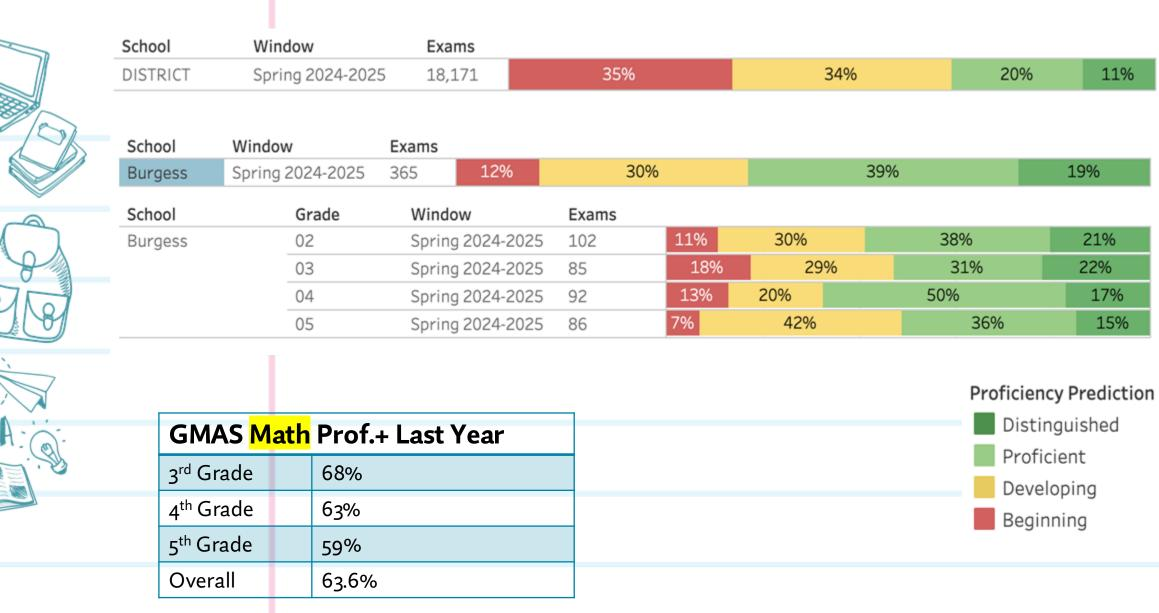


Grade	Achievement Spring 2024-2025 Median and Distribution								
All Grades	77th	8%	9%	14%		27%		42%	
Grade KK	88th	3% 1 5%		24%			67%		
Grade 1	81st	4% 5%	7%		30%			54%	
Grade 2	69th	11%	12%		16%	27	%	34%	
Grade 3	65th	16%		11%	20%		25%	28%	
Grade 4	76th	12%	7%	14%		29%		38%	
Grade 5	68th	6%	19%		22%		23%	30%	

All grades average math achievement - 77th percentile, up from 75th @ Fall

#### MAP Growth Math - Spring 2025 - GMAS Predictions

TA



### MAP to GMAS Comparison - by Subgroups

Grade	Test and Window	ELA / Re	ading		Math	
All	2024 GMAS		64%	64%		
	Fall 2024-2025 MAP		64%		50%	
	Winter 2024-2025 MAP		63%		53%	
	Spring 2024-2025 MAP		65%		57%	
SWD	2024 GMAS	9%		23%		
	Fall 2024-2025 MAP	15%		15%		
	Winter 2024-2025 MAP	15%		15%		
	Spring 2024-2025 MAP	15%		15%		
Black or African	2024 GMAS	44%			42%	
American	Fall 2024-2025 MAP	43%		28%		
	Winter 2024-2025 MAP	38%		31%		
	Spring 2024-2025 MAP	44%		3	7%	
Hispanic/Latino	2024 GMAS		92%		92%	
	Fall 2024-2025 MAP		83%	78%		
	Winter 2024-2025 MAP		94%	82%		
	Spring 2024-2025 MAP		89%	67%		
Two or more	2024 GMAS		100%		89%	
races	Fall 2024-2025 MAP		87%		61%	
	Winter 2024-2025 MAP		78%		57%	
	Spring 2024-2025 MAP		83%		70%	
White	2024 GMAS		81%		86%	
	Fall 2024-2025 MAP		81%	71%		
	Winter 2024-2025 MAP		87%	75%		
	Spring 2024-2025 MAP		84%		78%	

×

00

IDEA:

## Needs Assessment

### ACTIVITY



#### **Needs Assessment**

During this Needs Assessment, we will look at data from the Spring MAPS administration and identify 2-3 potential needs for the 2025-2026 school year.

This discussion will help school leadership as they prepare for the 2025-2026 school year.

# Needs Assessment: Guiding Questions

- What does this data tell us?
- What good news is there to celebrate?
- Where are growth opportunities?
- What trends do we see in the data?

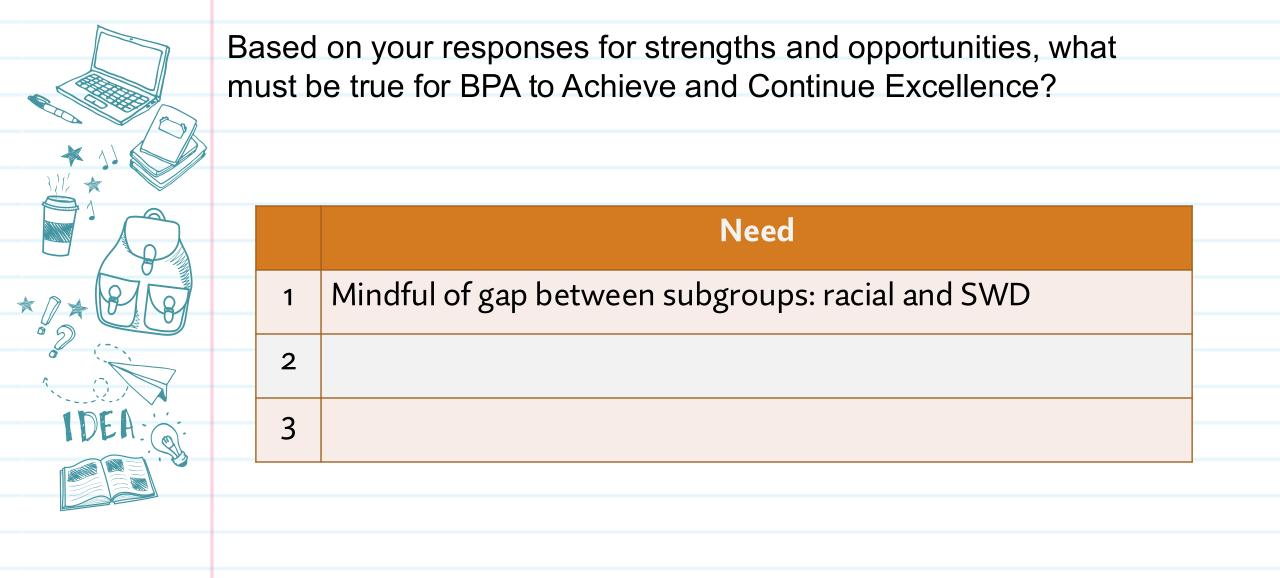


#### **ACTIVITY: Strengths & Opportunities**

Based on your discussion about the school data, determine point of strength and opportunities for improvement and summarize them below.

Opportunities

### **Needs Assessment:**



# **Next Steps**

Principals will spend the summer preparing for SY2025-26

Schools will begin meeting after July 1 to organize their GO Teams for the year During the first business meeting in Fall 2025, principal and GO Teams will review strategic priorities and metrics for the year

### Information Items



## Principal's Report

# A Very Fond Farewell!





# A Decade at BPA.....

- Since 2015
  - $_{\odot}$  Enrollment has doubled from 295 to 605 students
  - Reading Scores on GMAS have increased by +33.3%
    - From 30.9% to 64.2% Proficient+
  - Math Scores on GMAS have increased by +33.5%
    - From 30.1% to 63.6% Proficient+
  - Science Scores on GMAS have increased by +34.4%
    - From 25.9% to 60.3% Proficient+



## A Decade at BPA.....

- THREE APS Teachers of the Year! 2020, 2023, 2024
- Georgia's Teacher of the Year 2020
- APS Principal of the Year 2022
- GA Title I Distinguished School 2023
- GA "Beating the Odds" School 2019
- APS Elementary Basketball Champs 2025



### A Decade at BPA.....

I'm so grateful for your help and support!


Thank you!

# Additional Information Items

- March 24, 2025 Cluster Advisory Team Report
- GO Team Elections
  - Congratulations
    - $\,\circ\,$  Lidra West (staff) and
    - Amy Oyenuga (parent)



### Announcements



#### • SAVE THE DATE:

- Thursday, August 14<sup>th</sup>: First GO Team Meeting of the 2025-2026 SY
- GO Team Members
  - Complete your end of year surveys (AVAILABLE NOW! Check your email for the link)
    - Principal Feedback Survey
    - GO Team Satisfaction Survey
  - Complete your required trainings ASAP
    - Contact the GO Team Office with any questions



